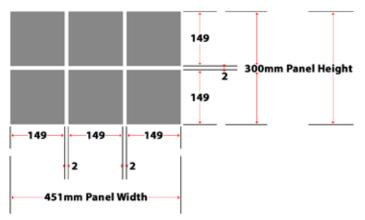
Ceramic Tile Panel Form

Please fill in the tile thickness, adhesive thickenss and grout width. Please also state the hinge side.



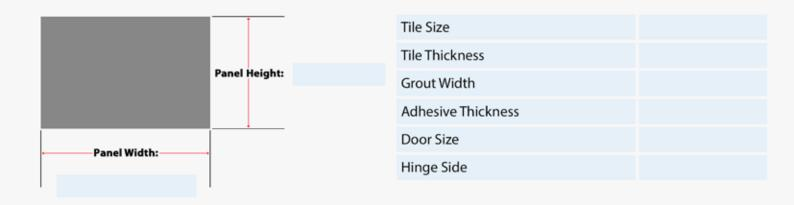
Example:

Option 1: Overall door size manufactured to suit your tile and grout thickness.

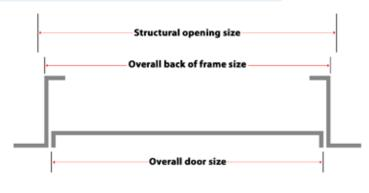


Tile Size	149 x 149
Tile Thickness	6mm
Grout Width	2mm
Adhesive Thickness	2mm
Door Size	300 x 451
Hinge Side	300

Option 1: Your workings out



Option 2: Your workings out



Structural opening size is 5mm larger than overall back of frame size

Company Name

Your Name

Tile Size	
Tile Thickness	
Grout Width	
Adhesive Thickness	
Door Size	
Hinge Side	

Signature

Purchase Order Number